



smartbalkansproject.org

Simplified reporting within SMART Balkans grant scheme









ID of the Project

SMART Balkans – Civil Society for Shared Society in the Western Balkans



DONOR

Ministry of Foreign

Affairs of the Kingdom

of Norway



6 Countries

Albania

Bosna and Hercegovina

Montene gro

Kosovo

N. Macedonia

Serbia



17 mil. EUR

4 years

450 grants

Stability and Security

Governance

GRANT SCHEME

7 types of grants, over 14.000.000 EUR



- ☐ REGIONAL GRANT
- ☐ CORE GRANT
- NATIONAL INTERVENTIONS
- ☐ LOCAL INITIATIVES
- ☐ CREATIVE BOX
- MEDIA GRANTS
- AD HOC GRANTS

Milestones based reporting

Milestones: Mark significant project stages, indicating the completion of substantial work, requiring time and resources.

- Each milestone will contain deliverable(s) that must be implemented
- Milestone Plan also contains the portion of the project budget allocated for its implementation.
- Milestone Plan is prepared by the SB Team and it is part of the Grant Agreement

Deliverables: Tangible outcomes of that work, like a product or service (e.g., a video).

Grants Management Platform

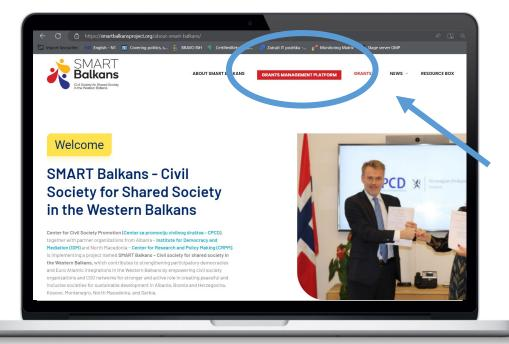
Introduction

Grants Management Platform (GMP) is a unique database of organizations and legal entities (media), public calls (closed/open) and projects that enables SMART Balkan team timely, transparent communication with interested organizations and enables easy monitoring of the implementation of approved projects.




How to access the platform?

smartbalkansproject.org



Note: GMP is available for PC only!



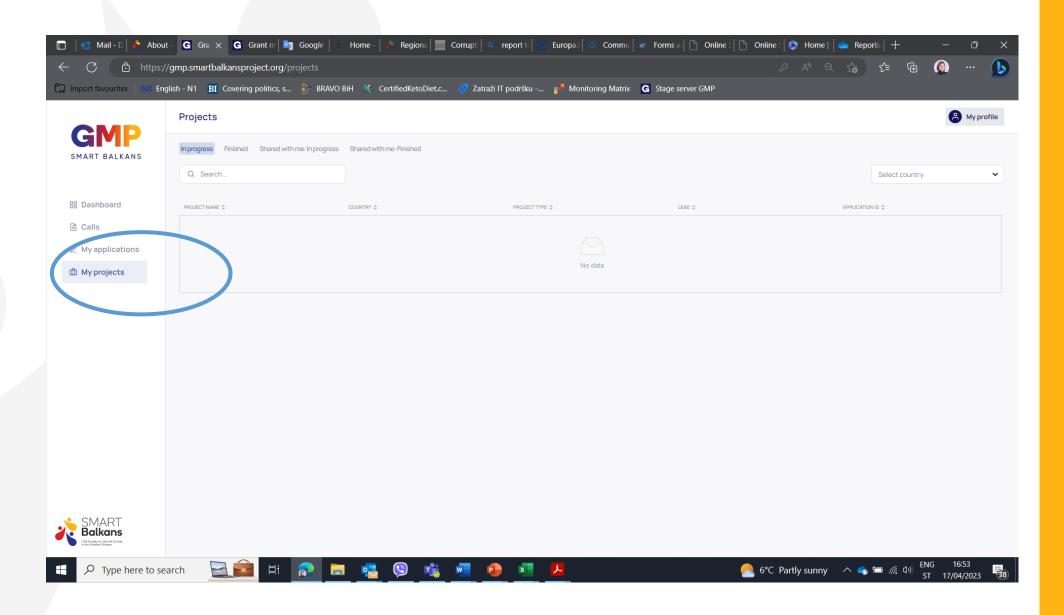














My project

01.

Project details

03.

Contracts and annexes

02.

Submitted documents

04.

Reports



Reports

- Narrative report
- Financial report
- Universal indicators
- Project specific indicators
- Monitoring and other


Universal Indicators

Project Specific Indicators

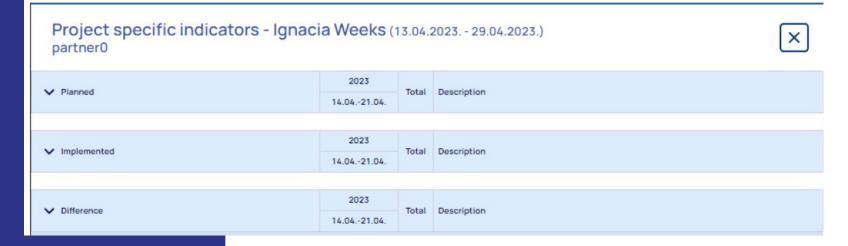
Both indicator tables are divided into 3 parts:

- Planned Planned values, entered by admin
- Implemented Realized values introduced by the lead organization
- Difference

The table columns are as follows:



- The name of the indicator
- One column for each period entered by the admin during template creation
- Total sum of all values in period columns
- Description optional description (or note)







Project specific Indicators











▲ Planned	2023	Total	Description
	14.0421.04.		
Ab in labore laudant		0	
Mollitia exercitatio		0	
Et eius voluptas sit		0	
Voluptatem iste vel		0	

✓ Implemented	2023	Total	Paradation		
Implemented	14.0421.04.	Total	Description		
✓ Difference	2023	Total	Description		
Difference	14.0421.04.	iotai	Description		

2023		Total	Description
14.0421.04.			
		0	
1		0	
		0	
		0	
2023	Total	Description	
14.0421.04.	10101	Description	
2023	Total	Description	
14.0421.04.	iotai		
	2023 14.0421.04.	2023 14.0421.04. Total	14.0421.04.

An input field opens, in which we enter the expected value and click \checkmark . By clicking on the X, we delete the previously SAVED value. Clicking on any surface, outside the input field, will close the field and forget UNSAVED changes.

2023	Total	Description	
14.0421.04.	Total		
3			
1	1		
	0		
	0		
2023	Total	Description	
14.0421.04.	Total		
3	3		
40	40		
	0		
	0		
	Total	Description	
14.0421.04.			
0	0		
-39	-39		
	0		
	0		
	14.0421.04. 3 1 2023 14.0421.04. 3 40 2023 14.0421.04. 0	Total 14.0421.04. 3	

The Difference subcategory always contains the difference between the corresponding rows/columns of the Planned and Implemented subcategories





Universal Indicators









1. Capacity building # of training programs # of regional events # of developed educational products (manuals, book, brochures, research, policy papers, video material) Albania BiH Kosovo Montenegro N. Macedonia Serbia

Treba biti pretrazivo po temi brojekta u izvještavanju (druga faza)

2. Advoca	acy and Raising awarenes				
# of region	al discussions in this proje	ct that involve	CSOs from two	or more count	ries
# of CSOs o	or institutions from countr	ies outside of t	argeted 6 coun	tries that contr	ibuted to this p
# of region	al conferences organized,	distributed by	country		
Albania	BiH	Kosovo	Montenegro	N. Macedonia	Serbia
# of policy	changes in areas Security	and Stability ar	nd Governance	where civil soci	ety was involve
Albania	BiH	Kosovo	Montenegro	N. Macedonia	Serbia
# of region	al media products				
Albania	BiH	Kosovo	Montenegro	N. Macedonia	Serbia

3. Coverage

of citizens reached by activities of the project and its subgrantees, disaggregated by countries

				N.	
Albania	BiH	Kosovo	Montenegro	Macedonia	Serbia

of viewers/consumers of the content (media grants)

				N.	
Albania	BiH	Kosovo	Montenegro	Macedonia	Serbia

M&E

Human story

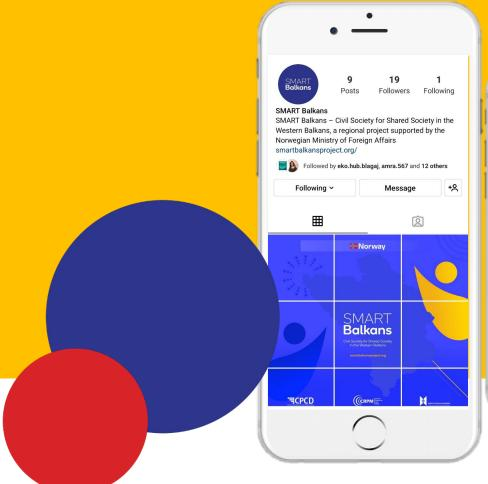
vents

Products

Visits

Reports and online meeting

www.smartbalkansproject.org





Support project on Social Networks

Reporting

6 months







Implementation plan

Annex













Q&A!?

smartbalkansproject.org









